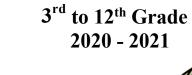

PASCO COUNTY FAIR POULTRY PROJECT RECORD BOOK





Name:		
Grade:	School:	
Age (as of September	1, 2020):	
Club:		
4-H Leader/FFA Adv	isor/Adult Mentor:	
Record Started:		Record Ended:
I certify that I have ke	ept these records to the	best of my ability.
Exhibitor Sign	nature	Date
		ch as possible by the above named member.
I eader/Adviso	or/Mentor Signature	Date

Youth Animal Project Agreement (to be completed at beginning of project)

The youth is responsible for caring for the animal, which will include best management practices such as feeding, deworming, providing fresh clean water, providing a pen, washing, and showing. The youth will use this project as an educational tool to learn skills needed in the livestock industry. This project will also help the youth to accept success and failure as a learning experience. The youth will keep accurate records on their project animal.

I accept these responsibilities.	
Date(beginning ofproject):	Signed- (Youth):
The parents are responsible for pr while the youth is raising this ani	oviding financial help, if needed, along with assistance, encouragement and supervision mal.
Date(beginning ofproject):	Signed-(Parent or Caretaker):
Drug Statement (to be complete	d at end of project)
	ibiotic or biological substance, which may have been administered by myself, or any ompliance with the manufacturer's label requirements.
Date(end of project):	Signed- (Youth):
Date(end of project):	Signed-(Parent or Caretaker):
Acknowledgment of Pasco Co	ounty Fair General Rules (to be completed at beginning or end of project)
I hereby agree that I have read Code of Show Ethics rules, and	and understand Pasco County Fairs Safe Handling Practice rules, IAFE National Livestock Addendum form.
Date:	Signed- (Youth):
Date:	Signed-(Parent or Caretaker):

The purpose of a market animal project is to:

- acquire an understanding of the animal industry by preparing for, purchasing, caring for and keeping records on one or more head of animals
- identify types and breeds of animals and employ efficient methods of production and marketing.
- understand the business aspect and economics of purchasing animals, feed, facilities and equipment for an animal project

• develop integrity, sportsmanship, and cooperation

The Parts of a Chicken...

Write in the parts of the chicken and color it to look like your project chicken.

Comb

Wattles

Breast


Beak

Vent

Hock

Wing

Shanks



Project Animal Inventory

Record only the birds you are entering in this show. Add any animals you purchase or that are born during the project year. Animals sold during the year should be recorded under PROJECT INCOME. Animals sold should have a \$0 value at the end of project for this page.

**Beginning of Record: value of existing animals, purchase cost or value of animals born.

*** End of Record: estimated value unless animal was sold.

Stock			Beginnin Record	ng of **	End	of Rec	cord***	
Animal Name/ ID	Breed	Sex Hen, Pullet, Cock, Cockerel	Age	Valu	e	Valu	e	Was animal purchased, sold or died during project?
				\$		\$		
			Totals	(A) \$		(B) \$		

Where did you acquire your birds?		

Inventory of Supplies & Equipment

These are non-consumable items that will be used from year-to-year. List all equipment and assets you had at the beginning of the project, including pens, cages, feeders, waterers, etc. After listing existing inventory, list those items you purchased this year that will be kept after the project year is finished. This could include grooming equipment, show boxes, barns, pens, etc. Do NOT list consumable products such as shampoo. Depreciate 10% from beginning to close.

Supplies/Equipment	В	Beginning of Record		Close of Record (depreciated 10% from beginning)		
Item	Number of Items	Total Value	Number of Items	Total Value		
		\$		\$		
	Totals	(C) \$		(D) \$		

Feed Expenses

List all feed on this page. This would include normal daily ration, hay, supplements and treats if any. You may enter feed each time you purchase or on a monthly basis.

Date Ltom Pounds/Units Cost					
Date	Item	Pounds/Units	Cost		
		Total	(E) \$		

Other Expenses

This section should include everything that you spend money for that is not listed in a previous section. These are consumable, non-lasting items such as veterinarian fees, medicines, bedding, club dues, transportation, postage, pictures, etc. This does not include animals, feed or show entry fees.

Date	Item	Quantity	Cost
			(F)
		Total	(F) \$

Project Income Receipts

Include all income received or fair market value of items used or consumed including eggs, animals sold or eaten, manure, etc. **This should include the value of the eggs that you eat.** Include any money or donations received from sponsors. Do NOT include show premiums.

Date	Products	Quantity	Valu	e
			\$	
		Total	(G) \$	

Health Record

This should include a record of any health related activities (de-worming, vaccinating, use of veterinarian services). Include well animal care. Fill in all applicable information. If animals were healthy throughout the project, make note of that. Please refer to Drug Statement on page 2 when treating your chickens.

Date	Animal Name/ ID	Description of Activity	Product Used	Dosage	Withdrawal Time	
Were your chickens bothered by any of the following (yes or no):						
(coccidiosis	fowl pox	feathe	er mites		
j	fleas	scaly leg mites _	worm	S		

Show Record and Premiums Won

This page should ONLY include entry fees and premiums won. Other show related expenses should be listed in Other Expenses. This page should include the entry fee for the Pasco County Fair Youth Poultry Show and an estimate of premiums that you expect to earn. See the rulebook for premiums.

Date	Name of Show	Breed/Class	Awards	Premiums	Entry Fee

Premium Total _	
Entry Fee Total	
(Subtract entry fees	from premiums won.)
Income from Shows	(H)

Financial Summary

Expenses

	Total Expenses (Add lines 1,	2, 3, 4)	\$
4.	Other Expenses	(F) Page 7	\$
3.	Feed Expenses	(E) Page 6	\$
2.	Equipment Inventory - Beginning	(C) Page 5	\$
1.	Animal Inventory - Beginning	(A) Page 4	\$

Income

	Profit/Loss (Income minus Expenses) Circle Profit or Loss			
	Total Income (Add lines 5, 6, 7, 8)		S Lenensensensensensensensensensensensensen	
8.	Show Premiums	(H) Page 10	\$	
7.	Income Receipts	(G) Page 8	\$	
6.	Equipment Inventory – Close	(D) Page 5	\$	
5.	Animal Inventory – Close	(B) Page 4	\$	

Project Story (Your story may be typed or handwritten by the exhibitor.) Your story should include things that you have learned about your animals, improvements made (or could be made) and safety/health practices that you used in your project this year.		

Project Story, continued

Project Pictures

Show pictures (4 to 8) of you and your project. The pictures should go with your story and show you involved in project work. Write a caption for each picture.

Project Pictures, continued